INFINITY CAPTURE is an intuitive user interface which includes all of the basic features needed to control your INFINITY camera and capture images.



INFINITY CAPTURE



Lumenera's entry-level software is included with all INFINITY USB 2.0 cameras.

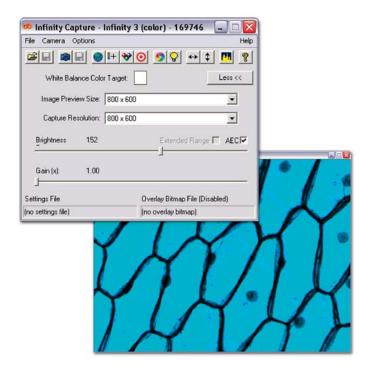
Features include:

- Real Time Video Preview
- Separate Preview and Capture Controls
- Automatic/Manual White Balance
- Manual Hue and Saturation
- Manual Preview Quality
- Multiple Image Averaging
- · Global Electronic Gain
- Manual Contrast/Brightness/Gamma
- Automatic/Manual Exposure
- Overlay Bitmaps
- Flat Field Correction
- Highlight Saturated Pixels
- Manual Preview Zoom Level
- Preview Histogram
- User Defined Light Source
- Alpha Blended Bitmaps

Additionally, a USB 2.0 plug-and-play interface removes the need for framegrabbers and allows fast video. Included is a TWAIN interface, allowing the camera to be used with 3rd party software applications.



7 Capella Court, Ottawa, ON, Canada K2E 8A7 **Phone**: 1.613.736.4077 **Fax**: 1.613.736.4071 www.lumenera.com





INFINITY ANALYZE is a complete image capture and processing software package for advanced imaging in the life science, clinical and industrial research markets. Easily capture and process images with excellent reproducibility and accuracy. The combination of INFINITY ANALYZE and INFINITY USB 2.0 microscopy cameras create the perfect solution for all your imaging needs.

0-2 mm	N - Mark See 1990 19 - 100 -		
	601		
	Loss		
NEW YORK AND A STREET OF A STR			
a wixe			
-	REALIST THE ARTS AND TO CHARTER IN THE ARTS AND TO CHARTS		
Caliper	20 Contract and 20 L		
and the second			
Contract of the local division of the			

INFINITY ANALYZE



>Camera Control

INFINITY ANALYZE provides an intuitive camera interface containing advanced features to produce high quality images. The layout is customizable and has the ability to save unlimited unique user settings. It contains simple save features that allow you to easily manage and organize your images.

Features include:

Basic Controls

Real time preview, manual/auto exposure, white balance, gain, brightness, gamma, saturation, intensity, hue, image orientation, averaging, subsampling, light source selection, clockwise/counter clockwise, rotate 90, rotate 180, flip vertical, flip horizontal, flip diagonal, mirror, zoom preview, cascade, tile horizontal, tile vertical, INFINITY *3-1* cooling control.

Capture Options

Single capture, time lapse, auto increment filename, single key capture.



>Image Processing and Archiving

INFINITY ANALYZE allows you to quickly and easily process images which can then be entered into an archive application or saved in a variety of formats. Measurements and annotations are easy to perform, highly reproducible and can be customized to your needs. Easily manage and retrieve images within this built-in database.

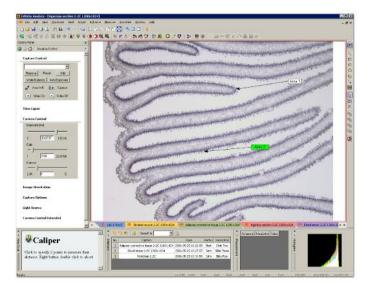
Measurement

Caliper, polyline, circle from 3 points, area, perimeter, polygon, counting, light density, micrometer, grid/circle overlay, manual calibration, drag and drop data to excel.

Comma	nd Parameter	Value
Caliper	Distance	125.16
Caliper	Distance	170.00
Caliper	Distance	153.17
Coliper	Distance	155.63

Annotation

Line, rectangle, round rectangle, ellipse, polygon, arrow, text.



>Image Processing and Archiving Continued

Advanced Image Processing

Multiple image averaging, subsampling, flat field correction, denoise, unsharpen, adaptive edge emphasis, sketch, equalization, amplitude depletion, darkfield simulation, photometric transform.

Combine Images

Combine, max, min, average, split, subtract, divide.





Stitching

Stitch small images into a large seamless image along vertical or horizontal planes.

Fluorescence Image Composition

Create a composite image of fluorescent images captured through mono channel filters, and apply RGB Look-Up Tables (LUT).

Database/Archive


A custom database system has been built into INFINITY ANALYZE. The database is accessible whenever the software is running. All the information content of an image, together with its quantitative measurement results, date of creation, author and description may be archived.

No.	Caption	Date	Author	Description
1	Adipose connective tissue 2-2C 1280-1024	2006-05-25 10:26:59	Mark	Slide Two
2	Blood smear 2-2C 1280×1024	2006-05-25 10:27:57	Jenn	Slide Three
3	Penicilium 2-2C	2006-05-25 10:34:59	John	Slide Four

>Advanced Features Module*

Multi-Focus Enhancement

Multi-focus enhancement creates depth of focus using multiple images from a stereo or compound



Mail Toods Elinatioenich

microscope. The resulting image is focused from top to bottom and leaves no trace of the original images.

Spherical Aberration Correction

Spherical aberration correction reduces the blur caused by the increased refraction of light rays hitting a lens near its edge, in comparison with those that strike near the center.

* Advanced Features Module is not included. Contact your local dealer for more information.

> Spherical Aberration Correction



With INFINITY ANALYZE you can customize your workspace to your specific application through the addition or removal of icons and work spaces, as well as access help menus for each software feature. A field group menu provides a thumbnail worksheet to easily manage multiple images.

Cantral Parel

Field Menu

The field group menu in INFINITY ANALYZE is a buffer of images with a thumbnail displayed for each cached image. The field group can be the destination for captured images or it can act as the input for multiple image processing such as fluorescent combination or stitching.

User Defined Interface

Add/remove/customize tool icons.

Help Section

Active help boxes for each software function are provided.



> Upgrading to INFINITY ANALYZE

Existing INFINITY CAPTURE users can quickly and easily upgrade to INFINITY ANALYZE for a nominal fee. Please contact Lumenera directly at support@lumenera.com or visit our website at www.lumenera.com for details.







7 Capella Court, Ottawa, ON, Canada K2E 8A7 Phone: 1.613.736.4077 Fax: 1.613.736.4071 www.lumenera.com

